RESEARCH



CrossMark

Long-term drug costs per life-month gained associated with first-line treatments for unresectable or metastatic melanoma

Jun S. Liu¹ and Sumati Rao^{2*}

Abstract

Background: For unresectable or metastatic melanoma, first-line ipilimumab has demonstrated long-term survival benefits over a 7-year period. First-line treatment with BRAF inhibitors has demonstrated efficacy in clinical trials with up to 3 years of follow-up. The long-term comparative efficacy and costs of ipilimumab and BRAF inhibitors are unknown.

Methods: Patient-level data from 12 clinical studies for ipilimumab were used. Survival data were extracted from included clinical trials for BRAF inhibitors based on a systematic literature review. Different parametric survival models, including exponential, Gompertz, log-normal, and Weibull models, were used to fit reported overall survival (OS) data and to project long-term survival for BRAF inhibitors. Survival benefits were measured in terms of total life-months gained as calculated by the area under the curve of OS Kaplan-Meier curves for the observed ipilimumab data and projected BRAF inhibitor data. Total life-months gained and cumulative costs per life-month gained were compared between ipilimumab and BRAF inhibitors.

Results: The systematic literature review identified six randomized-controlled trials of BRAF inhibitors for subsequent analyses. With 7-year follow-up, ipilimumab was associated with a total of 28.5 life-months gained. Based on the Weibull model, the extrapolated total life-months gained for BRAF inhibitors were 26.5 months for dabrafenib, 21.3 months for trametinib, 14.3 months for vemurafenib, and 24.6 months for dabrafenib + trametinib. In sensitivity analyses, extrapolated total life-months gained varied across the three other models, ranging from 13.7 to 36.8 months across therapies. Cumulative costs per life-month gained with ipilimumab decreased steadily over time, while the costs remained constant for BRAF inhibitors due to continuous dosing. By year 3, cumulative costs per life-month gained were the lowest with ipilimumab; by year 7, the costs were \$4281 for ipilimumab, compared with \$8920 for dabrafenib, \$10,211 for trametinib, \$11,002 for vemurafenib, and \$19,132 for the dabrafenib + trametinib combination therapy.

Conclusions: Ipilimumab was associated with a better long-term cost-per-life month compared to BRAF agents. Long-term extrapolation of survival with BRAF agents was uncertain, and showed no evidence of prolonged survival compared to ipilimumab.

Keywords: Ipilimumab, BRAF inhibitors, Long-term benefit, Overall survival, Drug cost

Background

Melanoma is one of the most deadly cancers, contributing to 80 % of skin cancer-related deaths [1]. It has been

*Correspondence: Sumati rao@bms.com

² Bristol-Myers Squibb, Princeton, NJ, USA

Full list of author information is available at the end of the article



estimated that nearly 10,000 patients in the United States will die from melanoma in 2015 [2]. In 4 % of initial diagnoses, the cancer has already metastasized to other sites in the body [2]; in up to 40 % of early-stage melanoma, there will be disease recurrence, usually with lymph node invasion [3, 4]. Unresectable or metastatic melanoma is difficult to control because it is highly heterogeneous at

© 2016 Liu and Rao. This article is distributed under the terms of the Creative Commons Attribution 4.0 International License (http://creativecommons.org/licenses/by/4.0/), which permits unrestricted use, distribution, and reproduction in any medium, provided you give appropriate credit to the original author(s) and the source, provide a link to the Creative Commons license, and indicate if changes were made. The Creative Commons Public Domain Dedication waiver (http://creativecommons.org/ publicdomain/zero/1.0/) applies to the data made available in this article, unless otherwise stated.

the molecular level and continues to progress throughout its clinical course [5].

Treatment choices for unresectable or metastatic melanoma have rapidly evolved in the last decade due to a better understanding of cancer mechanisms [6]. Ipilimumab, dabrafenib, trametinib, vemurafenib, or dabrafenib + trametinib combination therapy are approved by the US Food and Drug Administration (FDA) as first-line treatments [7]. The immuno-oncology agent ipilimumab induces a strong anti-cancer immune response through a sustained but non-specific mechanism of activation of T cells [8-10]. In contrast, the targeted therapies dabrafenib, trametinib, and vemurafenib are directed against a specific tumor cell survival pathway, the mitogen activated protein kinase/ extracellular signal-regulated kinase (MEK) pathway [11]. About 60 % of melanocytes include the mutation of a single amino acid (V600E or K) to constitutively activate the BRAF kinase, a key player in the MEK pathway [11]. Vemurafenib and dabrafenib selectively inhibit this active mutant kinase [11]; trametinib provides additional inhibition of the downstream MEK pathway. All three agents are approved for use in patients with BRAF V600E or V600K mutations; the combined treatment of dabrafenib + trametinib is associated with significantly better efficacy relative to BRAF monotherapies (e.g., dabrafenib or vemurafenib) [12-15].

Given that metastatic melanoma progresses rapidly [16, 17] and evolves unpredictably due to molecular heterogeneity [5], optimal treatment selection is crucial. Despite a wide range of available treatments, each therapy is associated with a distinct set of benefits and risks. Ipilimumab only requires a short period of treatment (four infusions over 3 months) to achieve clinical response, which can be long-lasting. In a pooled analysis of 12 clinical studies, first-line ipilimumab demonstrates long-term survival benefits over a 7-year period with survival rates plateauing and staying constant at ~21 % after 3 years [18]. However, the disadvantages of ipilimumab are that the treatment effect can be delayed by ~3 months [19] and initial response rates are low [19-24]. In contrast, BRAF inhibitors present the advantage of high initial response rates [12, 25–29]. However, response to BRAF inhibitors can be temporary, as resistance usually develops within 6 months of treatment initiation [30], and their long-term efficacy remains unclear. A recent study among patients treated with vemurafenib shows that 3- and 4-year survival rates are 26 and 19 %, respectively [31]. However, for other BRAF treatments, maximum follow-up periods in clinical trials are only about 2-3 years. In addition, for a large proportion of patients with melanoma-those who have wild-type BRAF-treatment with BRAF inhibitors is not approved by the FDA due to the possibility of disease exacerbation [32].

The high costs of cancer medicines are increasingly drawing public attention. Costs, together with clinical benefit (i.e., efficacy) and toxicity, are included in the American Society of Clinical Oncology (ASCO) conceptual framework to assess the value of cancer treatments [33]. To date, the long-term comparative value, including efficacy and costs, of first-line treatments with ipilimumab and BRAF inhibitors remains unknown. The current study aimed to address this knowledge gap by comparing long-term survival and costs of ipilimumab, dabrafenib, trametinib, vemurafenib, and dabrafenib + trametinib combination therapy. A systematic literature review was conducted to identify randomized controlled trials (RCTs) of BRAF inhibitors as first-line treatments for unresectable or metastatic melanoma. Based on the reported overall survival results of these treatments, parametric survival models were used to project long-term survival benefits, measured in total life-months gained. Furthermore, in order to fairly represent long-term drug costs for ipilimumab with limited doses versus BRAF inhibitors with a continuous dosing schedule, the cumulative drug costs per life-month gained were calculated and compared descriptively.

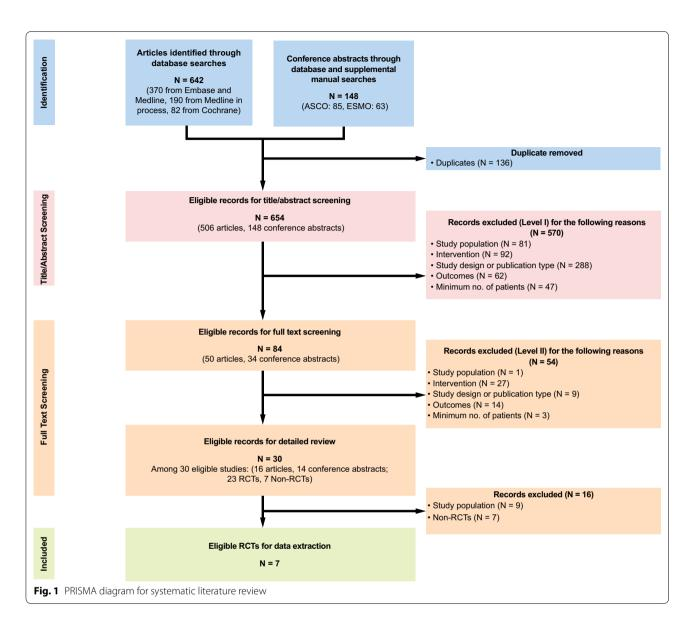
Results

Systematic literature review

A total of 654 studies were initially identified from database searches and supplemental manual searches of recent ASCO and European Society for Medical Oncology (ESMO) conference abstracts (Fig. 1). After 2 levels of screening, 30 publications were then evaluated in detail for their eligibility for the study's analysis; among these, seven were excluded because they were not RCTs, nine were excluded because they reported second-line or mixed first- and second-line treatments (except for trametinib, of which the only available RCT METRIC trial [34] included mixed first- and second-line patients), seven were excluded because they were publications of the same trial, and only the latest results were included for subsequent analysis.

A total of six RCTs investigating BRAF inhibitors for previously untreated metastatic melanoma reported overall survival results and were included in this study: dabrafenib was investigated in trials BREAK-3 [35, 36] and COMBI-d [13, 37]; trametinib was investigated in trial METRIC [34]; vemurafenib was investigated in trials BRIM3 [26, 28], COMBI-v [12], and co-BRIM [38]; and dabrafenib + trametinib was investigated in trials COMBI-d [13, 37] and COMBI-v [12]. Among





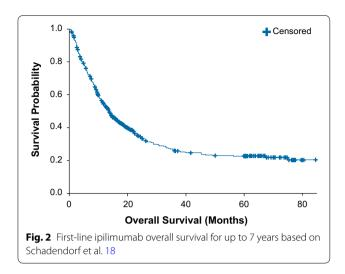
BRAF inhibitors, median overall survival ranged from 9.2 months (for vemurafenib) [28] to 18.3 months (for dabrafenib + trametinib) [12]. Median follow-up length ranged from 3.8 months (for vemurafenib) [28] to 24 months (for dabrafenib + trametinib) [37].

Parametric survival modeling for overall survival following first-line BRAF inhibitors

Four parametric survival models (Weibull, exponential, Gompertz, and log-normal) were used to fit the reported overall survival results of BRAF inhibitors. The Akaike information criterion (AIC) value, an indicator of a model's goodness-of-fit, did not differ substantially across the four models for each BRAF inhibitor (Additional file 1: Table S1). There was no specific model that had the best fit for all BRAF inhibitors. The Weibull model had been previously used to analyze overall survival of patients with metastatic melanoma [39, 40], so it was chosen as the base-case model. The other three models were used as sensitivity analyses.

Total life-months gained

Survival benefits were measured by the area under the curve of the overall survival Kaplan–Meier curves as total life-months gained for the observed ipilimumab data and the projected BRAF inhibitor data. The Kaplan–Meier curve of observed long-term overall survival following first-line ipilimumab based on patient-level data from a pooled analysis of 12 clinical studies [18] is shown in Fig. 2. With 7-year follow-up, ipilimumab was associated



with a total of 28.5 life-months gained per patient. For BRAF inhibitors, which have relatively short follow-up, the total observed life-months gained per patient ranged from 7.3 months (for trametinib) to 21.5 months (for dabrafenib) (Table 1).

The Kaplan–Meier curves of observed and projected long-term overall survival following first-line treatment with BRAF inhibitors are shown in Fig. 3 for the basecase Weibull model. With projected 7-year follow-up, the extrapolated total life-months gained per patient for BRAF inhibitors were 26.5 months for dabrafenib, 21.3 months for trametinib, 14.3 months for vemurafenib, and 24.6 months for dabrafenib + trametinib, based on the Weibull model (Table 1). In sensitivity analyses, extrapolated total life-months varied across three other models, ranging from a low of 13.7 months (for vemurafenib) to a high of 36.8 months (for dabrafenib + trametinib) across therapies (Table 1).

Cumulative costs per life-month gained

The cumulative costs per life-month gained with BRAF inhibitors remained constant over time, as patients are

Table	1	Life-m	onths	gained
	-		• • • • • • •	3

dosed chronically with these treatments. In contrast, ipilimumab is administered with fixed doses, four infusions over 3 months. Therefore the cumulative costs per life-month gained with ipilimumab decreased steadily over time (Fig. 4). By year 3, the cumulative costs per life-month gained were lower for ipilimumab relative to all BRAF inhibitors. By year 7, cumulative costs per life-month gained were \$4281 for ipilimumab, \$8920 for dabrafenib, \$10,211 for trametinib, \$11,002 for vemurafenib, and \$19,132 for dabrafenib + trametinib.

Discussion

Among the approved first-line treatments for unresectable or metastatic melanoma, there has not been any head-to-head RCT comparing ipilimumab, dabrafenib, trametinib, vemurafenib, and dabrafenib + trametinib. Ipilimumab is associated with an established long-term survival benefit [18], whereas BRAF inhibitors are associated with high initial response [12–14, 25–29, 41, 42], but with limited long-term data. To provide additional evidence on the comparative value between ipilimumab and BRAF inhibitors, this study was undertaken to assess the long-term survival benefit and costs of these agents.

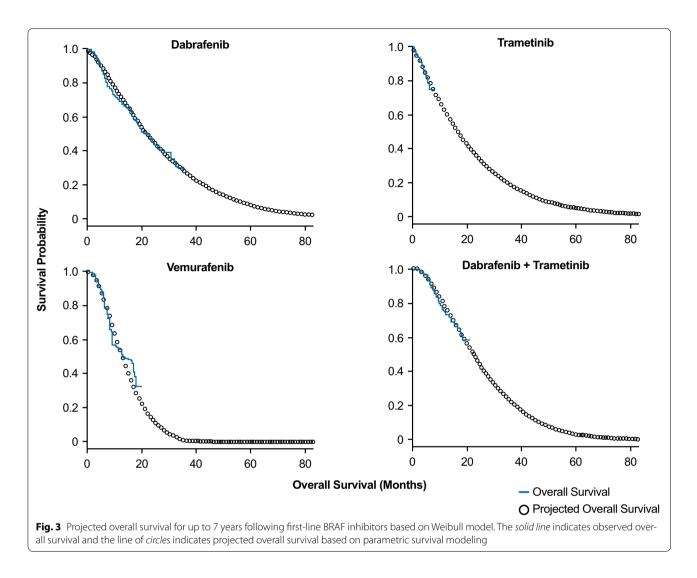
For the current study, parametric survival models were used to project long-term overall survival for first-line treatment with BRAF inhibitors, as the reported followup periods for these agents (~3 years) are much shorter compared with that reported for ipilimumab (~7 years) [12, 13, 18, 26, 28, 34–38]. In the current study, among all four models used, the Weibull model provided a good fit of overall survival data for all four BRAF inhibitors. The Weibull model has also been previously used to build prognostic models for overall survival among patients with metastatic melanoma [39, 40].

Using the Weibull model as the base-case, the current study showed that ipilimumab was associated with the highest total life-months gained (28.5 months) relative to all BRAF inhibitors (ranging from 14.3 to 26.5 months) for the same 7-year follow-up period. Sensitivity analyses using the other three parametric survival models led to

Melanoma treatment	Life-months over all available follow-up	Projected life-months for all drugs up to 7 years ^b			
	Life-months ^a	Weibull	Exponential	Gompertz	Log-normal
Ipilimumab	28.52	N/A	N/A	N/A	N/A
Dabrafenib	21.47	26.51 ^c	30.03	26.50	30.52
Trametinib	7.32	21.25 ^c	26.53	16.94	36.69
Vemurafenib	13.00	14.28 ^c	20.65	13.69	18.10
Dabrafenib + trametinib	16.78	24.55 ^c	36.75	21.88	33.12

^a Life-months were calculated by the area under the curve of the Kaplan–Meier curves of overall survival for different drugs

^b Parametric survival modeling was used to extrapolate the survival probabilities of dabrafenib, trametinib, vemurafenib, and dabrafenib + trametinib. Weibull model was used as the primary model (results denoted with ⁶). Other parametric models (exponential, Gompertz, and log-normal) were used as sensitivity analysis

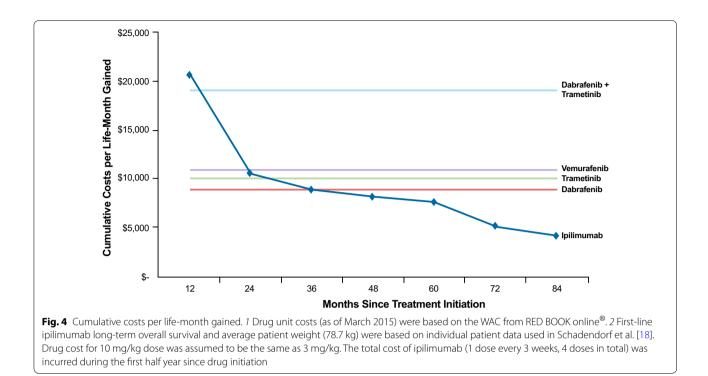


a range of possible extrapolated total life-months gained for BRAF inhibitors. In these projections, BRAF inhibitors sometimes, but never consistently, outperformed ipilimumab. Overall, combining base-case and sensitivity analysis results, this study showed no differences in terms of long-term survival between BRAF inhibitors compared to ipilimumab for the first-line treatment of metastatic melanoma.

Ipilimumab is administered in a fixed number of doses (4 doses over 3 months) and thus the drug costs are fixed, whereas BRAF inhibitors are dosed chronically and thus the drug costs are dependent upon the duration of treatment. To provide a fair comparison of long-term costs, cumulative drug costs per life-month gained were compared between ipilimumab and BRAF inhibitors. Such costs for BRAF inhibitors were constant and equal to the monthly cost of these treatments because by definition, total life-months gained included only patients alive and continuing treatment. The results showed that

ipilimumab was associated with higher short-term cumulative costs per life-month gained (e.g., years 1 and 2) compared with BRAF inhibitors, but the costs of ipilimumab per life-year gained continued to decline over time and by year 3 were below those of BRAF inhibitors. With all available 7-year follow-up, ipilimumab was associated with cumulative costs per life-month gained of \$4281, which was ~50 to 60 % less than those of BRAF monotherapies and ~80 % less than those of dabrafenib + trametinib combination therapy. These calculations are based on the assumption that patients treated with ipilimumab receive all four doses, when in practice approximately 78 % of patients receive the full, 4-dose regimen [43]. Thus, ipilimumab's costs per life-month gained results are conservative.

The findings of this study have important implications for healthcare decision makers. Despite initial lower response rates, an immune-oncology agent with established long-term efficacy like ipilimumab can provide a



lasting survival benefit for a subset of patients and result in lower costs overall. These are important considerations for third-party payers in particular, who are faced with rapidly-increasing healthcare expenditures.

There are several limitations with the current study. First, sensitivity analyses of parametric survival modeling of overall survival showed that estimated total lifemonths gained by BRAF inhibitors were sensitive to the specific model used. Therefore, there were uncertainties with current findings, so they should be interpreted with caution. Second, trametinib data included mixed first- and second-line treatments, as the METRIC trial [34] was the only RCT for trametinib. Thus, survival results for trametinib used in this study might be underestimated. Third, the current analysis used first-line ipilimumab data from a pooled analysis of 12 clinical studies [18], which included patients treated with the on-label dose of 3 mg/kg, as well as other experimental doses (0.1, 0.3, 1, 2, 5, 9, and 10 mg/kg). However, we did not expect the use of various doses to significantly affect our findings, as Schadendorf et al. 2015 noted similar efficacy with all doses [18]. Fourth, in the calculation of drug costs per life-month gained, only the wholesale acquisition costs (WAC) of drugs were used. Other important cost components, such as drug administration costs, patient out-of-pocket costs, and costs for managing adverse events, were not considered. Fifth, BRAF mutation status was not available in the patient-level data of ipilimumab. Thus, the results for ipilimumab were based on all patients with metastatic melanoma, irrespective of BRAF mutation status, whereas the results for BRAF inhibitors were based on patients with BRAF mutation only. Sixth, many of the included trials did not have control arms given the agents' effectiveness in preclinical and early clinical testing. In addition, there was a high degree of heterogeneity among the studies with control arms in terms of chemotherapies administered. Thus, a chemotherapy control could not be incorporated into the current study, and the life-months gained for all drugs are relative to no treatment (and not relative to standard of care/chemotherapy). Adding a chemotherapy control would reduce the estimated life-months gained and likely lower the costs per life-months gained for all treatments. Finally, at the time of study, newer programmed cell death protein-1 (PD-1)-targeting agents nivolumab and pembrolizumab had not been approved for firstline use and thus they were not included in the current analyses. Currently, the National Comprehensive Cancer Network (NCCN) guidelines recommend nivolumab (category 1) and pembrolizumab as systemic, first-line therapies for metastatic or unresectable melanoma [7]. The UK National Institute for Health and Care Excellence (NICE) has recommended nivolumab as an option for treating advanced melanoma, and pembrolizumab as a second-line option for treating advanced melanoma following disease progression with ipilimumab (or a firstline option when a discount is provided) [44, 45]. In addition, nivolumab + ipilimumab combination therapy has recently been granted an accelerated approval as a treatment for BRAF V600 wild-type unresectable or metastatic melanoma in the US based on findings from the CheckMate-069 [24, 46]. Future studies on PD-1 agents are needed.

Conclusions

Ipilimumab was associated with a better long-term costper-life month compared with BRAF inhibitors. Longterm extrapolation of survival with BRAF inhibitors was uncertain and showed no evidence of prolonged survival compared with ipilimumab.

Methods

Data sources

For ipilimumab, patient-level data from 12 clinical studies (MDX010-20, CA184024, CA184022, CA184008, CA184007, CA184004, CA184042, CA184332, CA184338, NCI04C0083, and NCI03C0109) was used. These studies were described in detail in Schadendorf et al. 2015 [18]. The current analysis focused specifically on first-line use of ipilimumab. Drug costs were based on WAC from RED BOOK Online[®] (as of April 2015). Reported overall survival results for BRAF inhibitors were systematically reviewed and extracted from published RCTs.

Systematic literature review

A systematic literature review of clinical trials of BRAF inhibitors was performed on August 18, 2014. The databases included in this search were: MEDLINE (Inception-August 18, 2014), MEDLINE In-Process (up to August 18, 2014), EMBASE (Inception-August 18, 2014), and the Cochrane Central Register of Controlled Trials (Inception-August 18, 2014). In addition, conference proceedings from 2012-2014 ASCO and ESMO annual conferences were manually searched to supplement the database search results. During the search process, two researchers reviewed all the citations independently. Any disagreements were resolved by discussion with, or independent arbitration by, a third reviewer. In order to be included for this study, eligible publications had to (1) have been conducted among adult patients with unresectable or metastatic (stage IIIc or IV) melanoma, (2) include phase II/III clinical trials of at least 50 patients, (3) include first-line treatment of dabrafenib, trametinib, vemurafenib, or trametinib + dabrafenib, and (4) include one of the following efficacy outcomes: OS, progression-free survival (PFS) or time to progression (TTP), or response rates. For included studies, relevant data were extracted into a data collection spreadsheet with prepared fields.

Statistical analyses

Total life-months gained were calculated as the area under the curve of the Kaplan–Meier curve of overall survival (the sum of time multiplied by the proportion of patients who are alive at that time) for each agent. First, total life-months gained for all drugs were calculated based on the observed overall survival for available follow-up periods. Then, total life-months gained for BRAF inhibitors were calculated based on the extrapolated overall survival from parametric survival modeling. The cumulative costs per life-month gained were calculated by dividing the cumulative total drug costs by the total life-months gained for each drug. Cumulative total drug costs were calculated based on WAC and on-label dosing.

Kaplan-Meier analysis was conducted using patientlevel data of first-line ipilimumab. For BRAF inhibitors, data from published overall survival Kaplan-Meier curves of included studies were extracted using Engauge digitization software to create "pseudo" patient-level data using methodology recommended by NICE [47]. Different parametric survival models, including exponential, Gompertz, log-normal, and Weibull models, were used to fit the "pseudo" patient-level data and subsequently project long-term OS. The AIC values of different models were compared to help select the model for base-case and sensitivity analyses. The area under the curve of the observed and projected overall survival Kaplan-Meier curves were calculated to derive the total life-months gained. Both total life-months gained and cumulative costs per life-month gained were compared descriptively between ipilimumab and BRAF inhibitors. All analyses were conducted in R statistical software.

Additional file

Additional file 1: Table S1. Goodness-of-fit statistics of parametric survival models for overall survival data of BRAF inhibitors.

Abbreviations

AIC: Akaike information criterion; ASCO: American Society of Clinical Oncology; AUC: area under the curve; ESMO: European Society for Medical Oncology; MEK: mitogen activated protein kinase/extracellular signal-regulated kinase; NICE: National Institute for Health and Care Excellence; OS: overall survival; PFS: progression-free survival; TTP: time to progression; RR: response rate; WAC: wholesale acquisition cost.

Authors' contributions

The study sponsor was involved in all stages of the study research and manuscript preparation, but all authors participated in the design of the study and contributed to manuscript development. Data were collected by the sponsor and were analyzed and interpreted by all authors. Manuscript drafts were prepared by the authors. All authors vouch for the accuracy and completeness of the data reported and the adherence of the study to the protocol, and all authors made the decision to submit the manuscript for publication. Both authors read and approved the final manuscript.

Author details

¹ Department of Statistics, Harvard University, Cambridge, MA, USA. ² Bristol-Myers Squibb, Princeton, NJ, USA.

Acknowledgements

The authors would like to thank Keith Betts and Nick Li for their assistance with this manuscript. A synopsis of the current research was presented at the Society for Melanoma Research 2015 International Congress, which will take place in San Francisco (CA), during November 18–21, 2015.

Competing interests

S.R. is an employee of Bristol-Myers Squibb and owns stock/stock options. J.S.L. is employed by Harvard University and has consulted for—and received consultancy fees from—Bristol-Myers Squibb for this project.

Financial support

Funding for this research was provided by Bristol-Myers Squibb.

Received: 5 February 2016 Accepted: 30 March 2016 Published online: 11 April 2016

References

- Gray-Schopfer V, Wellbrock C, Marais R. Melanoma biology and new targeted therapy. Nature. 2007;445(7130):851–7.
- National Cancer Institute. SEER Stat Fact Sheets: Melanoma of the Skin Bethesda: National Cancer Institute; 2015 http://seer.cancer.gov/statfacts/ html/melan.html. Accessed 12 Aug 2015.
- Salama AK, de Rosa N, Scheri RP, Pruitt SK, Herndon II JE, Marcello J, et al. Hazard-rate analysis and patterns of recurrence in early stage melanoma: moving towards a rationally designed surveillance strategy. PLoS One. 2013;8(3):e57665.
- Osella-Abate S, Ribero S, Sanlorenzo M, Maule MM, Richiardi L, Merletti F, et al. Risk factors related to late metastases in 1372 melanoma patients disease free more than 10 years. Int J Cancer. 2015;136(10):2453–7.
- Harbst K, Lauss M, Cirenajwis H, Winter C, Howlin J, Torngren T, et al. Molecular and genetic diversity in the metastatic process of melanoma. J Pathol. 2014;233(1):39–50.
- Flaherty KT, Sosman JA, Atkins MB. New options and new questions: how to select and sequence therapies for patients with metastatic melanoma. Am Soc Clin Oncol Educ Book. 2012; 524–30.
- National Comprehensive Cancer Network. Melanoma Version 2.2016.
- Callahan MK, Wolchok JD. At the bedside: CTLA-4- and PD-1-blocking antibodies in cancer immunotherapy. J Leukoc Biol. 2013;94(1):41–53.
- Phan GQ, Yang JC, Sherry RM, Hwu P, Topalian SL, Schwartzentruber DJ, et al. Cancer regression and autoimmunity induced by cytotoxic T lymphocyte-associated antigen 4 blockade in patients with metastatic melanoma. Proc Natl Acad Sci USA. 2003;100(14):8372–7.
- 10. Poust J. Targeting metastatic melanoma. Am J Health Syst Pharm. 2008;65(24 Suppl 9):S9–15.
- 11. Menzies AM, Long GV, Murali R. Dabrafenib and its potential for the treatment of metastatic melanoma. Drug Des Devel Ther. 2012;6:391–405.
- Robert C, Karaszewska B, Schachter J, Rutkowski P, Mackiewicz A, Stroiakovski D, et al. Improved overall survival in melanoma with combined dabrafenib and trametinib. N Engl J Med. 2015;372(1):30–9.
- Long GV, Stroyakovskiy D, Gogas H, Levchenko E, de Braud F, Larkin J, et al. Combined BRAF and MEK inhibition versus BRAF inhibition alone in melanoma. N Engl J Med. 2014;371(20):1877–88.
- Flaherty KT, Infante JR, Daud A, Gonzalez R, Kefford RF, Sosman J, et al. Combined BRAF and MEK inhibition in melanoma with BRAF V600 mutations. N Engl J Med. 2012;367(18):1694–703.
- Goldinger SM, Zimmer L, Schulz C, Ugurel S, Hoeller C, Kaehler KC, et al. Upstream mitogen-activated protein kinase (MAPK) pathway inhibition: MEK inhibitor followed by a BRAF inhibitor in advanced melanoma patients. Eur J Cancer. 2014;50(2):406–10.
- 16. Tas F. Metastatic behavior in melanoma: timing, pattern, survival, and influencing factors. J Oncol. 2012;2012:647684.

- Korn EL, Liu PY, Lee SJ, Chapman JA, Niedzwiecki D, Suman VJ, et al. Meta-analysis of phase II cooperative group trials in metastatic stage IV melanoma to determine progression-free and overall survival benchmarks for future phase II trials. J Clin Oncol. 2008;26(4):527–34.
- Schadendorf D, Hodi FS, Robert C, Weber JS, Margolin K, Hamid O, et al. Pooled analysis of long-term survival data from phase II and phase III trials of ipilimumab in unresectable or metastatic melanoma. J Clin Oncol. 2015;33(17):1889–94.
- Hamid O, Schmidt H, Nissan A, Ridolfi L, Aamdal S, Hansson J, et al. A prospective phase II trial exploring the association between tumor microenvironment biomarkers and clinical activity of ipilimumab in advanced melanoma. J Transl Med. 2011;9:204.
- Hodi FS, Lee S, McDermott DF, Rao UN, Butterfield LH, Tarhini AA, et al. Ipilimumab plus sargramostim vs ipilimumab alone for treatment of metastatic melanoma: a randomized clinical trial. JAMA. 2014;312(17):1744–53.
- Ascierto PA, Simeone E, Sileni VC, Pigozzo J, Maio M, Altomonte M, et al. Clinical experience with ipilimumab 3 mg/kg: real-world efficacy and safety data from an expanded access programme cohort. J Transl Med. 2014;12:116.
- Wiater K, Switaj T, Mackiewicz J, Kalinka-Warzocha E, Wojtukiewicz M, Szambora P, et al. Efficacy and safety of ipilimumab therapy in patients with metastatic melanoma: a retrospective multicenter analysis. Contemp Oncol (Pozn). 2013;17(3):257–62.
- Wolchok JD, Neyns B, Linette G, Negrier S, Lutzky J, Thomas L, et al. Ipilimumab monotherapy in patients with pretreated advanced melanoma: a randomised, double-blind, multicentre, phase 2, dose-ranging study. Lancet Oncol. 2010;11(2):155–64.
- Postow MA, Chesney J, Pavlick AC, Robert C, Grossmann K, McDermott D, et al. Nivolumab and ipilimumab versus ipilimumab in untreated melanoma. N Engl J Med. 2015;372(21):2006–17.
- Fennira F, Pages C, Schneider P, Sidina I, Viguier M, Basset-Seguin N, et al. Vemurafenib in the French temporary authorization for use metastatic melanoma cohort: a single-centre trial. Melanoma Res. 2014;24(1):75–82.
- McArthur GA, Chapman PB, Robert C, Larkin J, Haanen JB, Dummer R, et al. Safety and efficacy of vemurafenib in BRAF(V600E) and BRAF(V600 K) mutation-positive melanoma (BRIM-3): extended follow-up of a phase 3, randomised, open-label study. Lancet Oncol. 2014;15(3):323–32.
- Flaherty L, Hamid O, Linette G, Schuchter L, Hallmeyer S, Gonzalez R, et al. A single-arm, open-label, expanded access study of vemurafenib in patients with metastatic melanoma in the United States. Cancer J. 2014;20(1):18–24.
- Chapman PB, Hauschild A, Robert C, Haanen JB, Ascierto P, Larkin J, et al. Improved survival with vemurafenib in melanoma with BRAF V600E mutation. N Engl J Med. 2011;364(26):2507–16.
- Sosman JA, Kim KB, Schuchter L, Gonzalez R, Pavlick AC, Weber JS, et al. Survival in BRAF V600-mutant advanced melanoma treated with vemurafenib. N Engl J Med. 2012;366(8):707–14.
- Ackerman A, Klein O, McDermott DF, Wang W, Ibrahim N, Lawrence DP, et al. Outcomes of patients with metastatic melanoma treated with immunotherapy prior to or after BRAF inhibitors. Cancer. 2014;120(11):1695–701.
- Puzanov I, Amaravadi RK, McArthur GA, Flaherty KT, Chapman PB, Sosman JA, et al. Long-term outcome in BRAF(V600E) melanoma patients treated with vemurafenib: patterns of disease progression and clinical management of limited progression. Eur J Cancer. 2015;51(11):1435–43.
- Massey PR, Prasad V, Figg WD, Fojo T. Multiplying therapies and reducing toxicity in metastatic melanoma. Cancer Biol Ther. 2015;16(7):1014–8.
- Schnipper LE, Davidson NE, Wollins DS, Tyne C, Blayney DW, Blum D, et al. American Society of Clinical Oncology statement: a conceptual framework to assess the value of cancer treatment options. J Clin Oncol. 2015;33(23):2563–77.
- Flaherty KT, Robert C, Hersey P, Nathan P, Garbe C, Milhem M, et al. Improved survival with MEK inhibition in BRAF-mutated melanoma. N Engl J Med. 2012;367(2):107–14.
- Hauschild A, Grob JJ, Demidov LV, Jouary T, Gutzmer R, Millward M, et al. Dabrafenib in BRAF-mutated metastatic melanoma: a multicentre, open-label, phase 3 randomised controlled trial. Lancet. 2012;380(9839):358–65.

- GlaxoSmithKline. A study comparing GSK2118436 to dacarbazine (DTIC) in previously untreated subjects with BRAF mutation positive advanced (Stage III) or metastatic (Stage IV) melanoma. US National Institutes of Health; 2015.
- 37. Long GV, Stroyakovsky DL, Gogas H, Levchenko E, de Braud F, Larkin JMG, et al. COMBI-d: a randomized, double-blinded, phase III study comparing the combination of dabrafenib and trametinib to dabrafenib and trametinib placebo as first-line therapy in patients (pts) with unresectable or metastatic BRAFV600E/K mutation-positive cutane. J Clin Oncol. 2014;32:5 s(suppl): abstr 9011.
- Larkin J, Ascierto PA, Dreno B, Atkinson V, Liszkay G, Maio M, et al. Combined vemurafenib and cobimetinib in BRAF-mutated melanoma. N Engl J Med. 2014;371(20):1867–76.
- Sirott MN, Bajorin DF, Wong GY, Tao Y, Chapman PB, Templeton MA, et al. Prognostic factors in patients with metastatic malignant melanoma. A multivariate analysis. Cancer. 1993;72(10):3091–8.
- Falkson CI, Falkson HC. Prognostic factors in metastatic malignant melanoma. An analysis of 236 patients treated on clinical research studies at the Department of Medical Oncology, University of Pretoria, South Africa from 1972–1992. Oncology. 1998;55(1):59–64.

- Ascierto PA, Minor D, Ribas A, Lebbe C, O'Hagan A, Arya N, et al. Phase II trial (BREAK-2) of the BRAF inhibitor dabrafenib (GSK2118436) in patients with metastatic melanoma. J Clin Oncol. 2013;31(26):3205–11.
- 42. Kim KB, Kefford R, Pavlick AC, Infante JR, Ribas A, Sosman JA, et al. Phase II study of the MEK1/MEK2 inhibitor trametinib in patients with metastatic BRAF-mutant cutaneous melanoma previously treated with or without a BRAF inhibitor. J Clin Oncol. 2013;31(4):482–9.
- Margolin KA, Tarhini AA, Rao SA, Katyal M, Chang I-F, Johnson DB, et al. Effectiveness and safety of ipilimumab therapy in advanced melanoma: evidence from clinical practice sites in the US. JCSO. 2015;13(4):131–8.
- 44. National Institute for Health and Care Excellence. Nivolumab for treating advanced (unresectable or metastatic melanoma [ID845]; 2016.
- National Institute for Health and Care Excellence. Melanoma (unresectable, metastatic, ipilimumab naive)—pembrolizumab [ID801]; 2015.
- Tsai KK, Daud AI. Nivolumab plus ipilimumab in the treatment of advanced melanoma. J Hematol Oncol. 2015;8(1):123.
- Guyot P, Ades AE, Ouwens MJ, Welton NJ. Enhanced secondary analysis of survival data: reconstructing the data from published Kaplan-Meier survival curves. BMC Med Res Methodol. 2012;12:9.

Submit your next manuscript to BioMed Central and we will help you at every step:

- We accept pre-submission inquiries
- Our selector tool helps you to find the most relevant journal
- We provide round the clock customer support
- Convenient online submission
- Thorough peer review
- Inclusion in PubMed and all major indexing services
- Maximum visibility for your research

Submit your manuscript at www.biomedcentral.com/submit

